MAZDA MX-5 CUP



Welcome



Race Director Team:

Jaap Molmans Bobbe Veldkamp / Kees Koning Max Braams/ Annemieke Veldkamp

Stewards:

Gerard du Pre / Willem Keijzer Ton Nachtegeller

Secretary of the meeting

Team Relations:

Promotor:

Ria Waterreus

Eric de Jongh

Renata Aartsen Dick van Elk



Digital Notice Board



KNAF



Results



- Routing results after a training or a race
 - Internal result with penalties (track-limits ect.) given during the training or the race
 - Further Investigations (when necessary Onboards/CCTV/Drivers)
 - Provisional result (signed by the race-director) and published on Sportity app
 - After 30 minutes no feedback, final result (signed by stewards of the meeting)
 - If you think we missed something on the provisional result, or when there is no provisional result after 30 minutes after the race, please come to us
 - If you don't agree with the decission made, there is always the possiblity to use the right of protest (against a fee) and the stewards of the meeting will review the decission



The Circuit

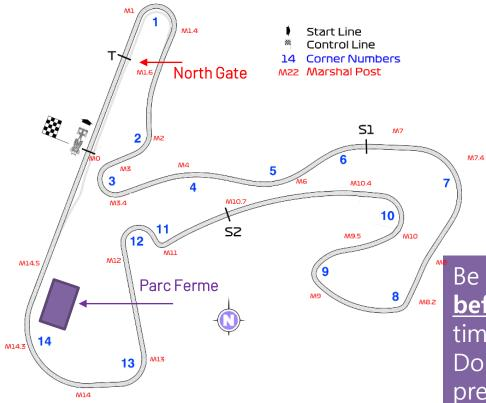
Circuit Zandvoort

- Length: 4.259 meter
- Direction: Clockwise
- Start: Standing start
- Pole Position: Left Side
- Practice starts: Pit-Exit
- Penalty Area: Underneath Podium,
- Pitlane Speed: 60 KM/H



Logistics Training





- Pre-Assembly Area is at North Gate for cars who are located in Paddock 1 and 2.
- Free Practice and Qualifying will be started from the pitlane or the North Gate.
- At the end of Free Practice, all cars will leave the track using the Pit Lane Entry. Cars who have their Team on the paddock (1 or 2) can leave the pitlane using the North Gate at the Pit Lane Exit

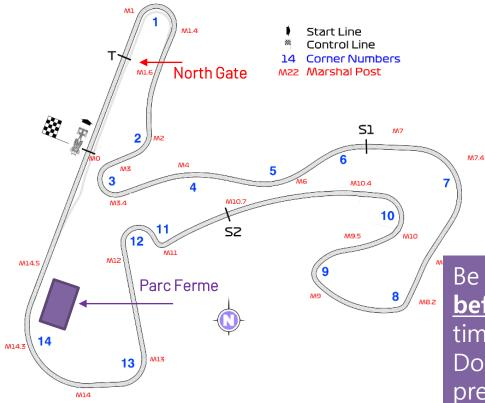
At the **end** of **Qualifying**, **all cars** will leave the track using **MP13** at T13 and head directly to **Parc Ferme**.

Be ready to go on track <u>20 min.</u> <u>before</u> the official session starting time. Don't go into the pitlane, till the previous session is finished



Logistics Races





- Pre-Assembly Area is at North Gate for cars who are located in Paddock 1 and 2.
- Cars will put in order on the GRID
- At the end of Race, Top 3 race will continue to the pitlane, all other cars, will leave the track using MP13 at T13 and head directly to Parc Ferme.
- Top 3 cars head into pitlane and will be drive by team to Parc Ferme

Be ready to go on track <u>20 min.</u> <u>before</u> the official session starting time. Don't go into the pitlane, till the previous session is finished



Run off T1





Rejoin exit T1







Runoff T1, T8 and T11/12



KNAF



Run off T8





Asfalt run off area



Run off T11






Asfalt run off area



Safety – Stopping on Track






- An orange armco means an opening in the guardrail.
- It's a safe place to park your car after a technical defect



Finish Control Line | Signalling Area
























Penalty Box





- Technical Flag (Meatball)
- Black Flag





White Line Pit Exit







Basics – Starting Procedure



- Know your grid position
- At three minutes safety car will leave the grid or ignite his lamps
- Wait for the warm-up lap to start (green flag & green lights in gantry)
- Grand prix start






Start delayed



 In the occasion of problems on the grid or during the formation lap, the Race Direc tor may decide **not** to start the race.

The start will be aborted.



- In this case, the red lights on the starting gantry remains red and orange lights will flash.
- The sign **Start Delayed** will be displayed
- A new formation lap will follow, when the green lights on the gantry have been activated. NO START OF THE RACE







- As the track is declared WET Track \rightarrow Rain light is mandatory
- On Track poncho ect. are **NOT allowed** over your racesuit.
- If necessary we can decide to start behind Safety car before a race
 - At 3 minute signal Safety car will stay on position and turn on his lights
 - No formation laps at least 2 laps behind saftey car

DIGIFLAGS





Flags and Digiflags have the same meaning

In case of contradicting flags: the safety flags go first



Flag Signals – Yellow Flag





- Reduce your speed!
- Double waved yellows: be prepared to change line or to stop
- No overtaking till you past the green flag
- Signal of Danger



FCY

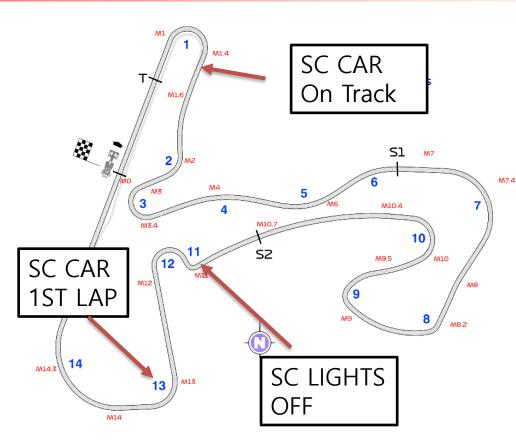




- Release the throttle to 80 KpH
- Don't brake on a straight
- No Overtaking
- Watch out for interventions vehicles on track
- Full Track green: Start racing immediately



Safety car







SAFTEY CAR PROCEDURE YELLOWS FLAGS + BOARDS "SC" NO OVERTAKING WATCH OUT FOR INTERVENTION VEHICLES

SAFTEY CAR ENDING

RESTART FROM THE CONTROL LINE 1 SINGLE WAVED GREEN FLAG AT THE LINE OVERTAKING ALLOWED AFTER THE CONTROL LINE



Flag Signals – Red Flag



- Reduce Speed. Be Prepared to Stop!



Free Practice & Qualifying

All cars into pitlane

- Session is Suspended


- Follow Marshall's Instructions
- In the first 2 laps of the race, complete restart of the races. Pitlane will be opened for a small period.

Race

All cars in 1 line before the finish line Near Grid position 15

Track Limits T3





Extra information

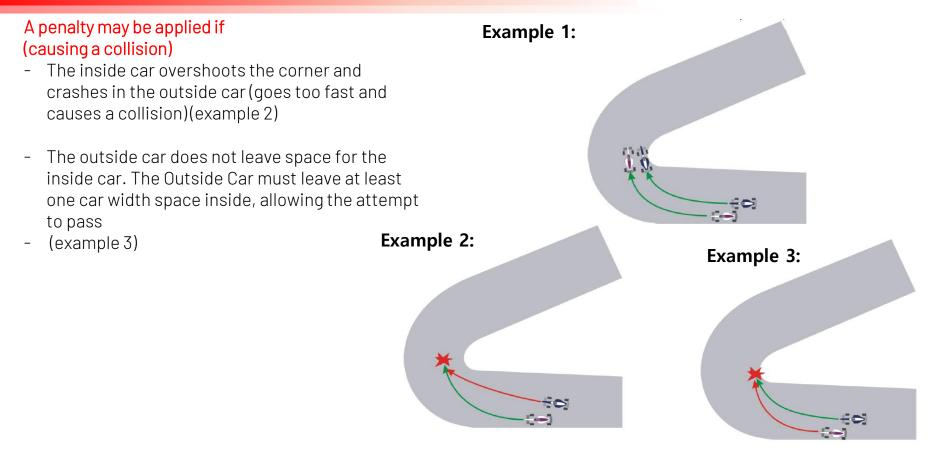


- Race 1 \rightarrow top 10 of the qualification will be reversed on the starting grid
- Race 2 \rightarrow Top 10 will be conform the results of the qualification
- Too late at the pit exit \rightarrow start from the pitlane
- Leave the camera in your car after the race
- Event Bulletin 1 \rightarrow Minimum weight changed to 1065 kg



Driving Conduct





Driving Conduct



Examples

- Jumpstart
- Ignoring flag signals or Instructions from marshals
- Overtaking under yellow, red or after chequered flag
- Speeding under FCY, Pit lane, Yellow.
- Dangerous driving behaviour with or without contact
- Unsportsmanlike behaviour
- Change direction more than once
- Take advantage of an unclear situation
- Track limits



Driving Conduct



Penalties will be applied based on a fixed penalty list

- Deleting (fastest) lap time(s)
- Time penalty
- Position penalty
- Grid penalty
- Starting from pitlane
- Drive through
- Stop and Go
- Stewards decisions

Penalty can come with extra point(s) on your licence:

5 Points	drop of 3 places on the grid next race
8 Points	drop of 10 places on the grid next race
10 Points	Start from pit lane next race



